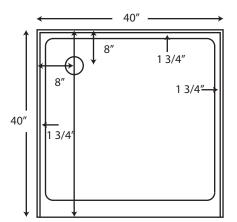
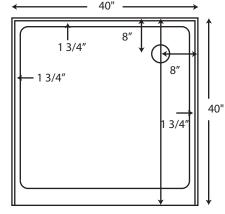


40" x 40" Shower Base w/ LH or RH Vortex Drain

SB40x40-RCOD-VxH-LC

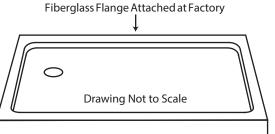
TECHNICAL SPECIFICATIONS



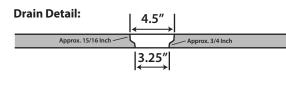


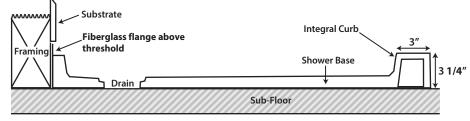
Note: Drain opening is NOT a standard drain opening. This base can only be used with the Winglts Vortex Shower Drain pictured below.





Integral 3 1/4" Curb Left Hand Drain Shown. Left & Right Hand Drain Available





Drain not included. Finished product dimensions may vary +/- 1/8" from drawing.

Our products comply with one or more of the following: IAPMO, ANSI, HUD, NAHB, NHQ

All products made of cultured marble, also known as MasterCast

Typical CSI Codes: 22 42 23 (Div 22) *Revised/Born On: 2019.02.19* © 2019 Copyright IMI International Marble Industries, Inc.

Specifications:

- Available in Left Hand and Right
 Hand Version
- Size: 40" x 40"
- Drain: Corner Winglt
- Drain Opening: 4.5" Hole Width
- Curb: Integral 3" x 3 1/4" High
- Flange: Fiberglass
 Attached at Factory
- Solid One-Piece Construction
- Pre-Leveled, Rests on Subfloor
- Mold and Mildew Resistant
- Bacteria Resistant
- "Grout-Free" and Non-Porous
- Stain Resistant and Easy to Clean
- Water Proof and Leak Proof

Standards & Ratings:

ANSI Z124.1.2 - 2005 Tested by NAHB

ASTM 1028-96 -Coefficient of friction test (minimum rating of .67)

Drain available from Winglts Winglt model #WVSD2